
FAIR Facility for Antiproton and Ion Research





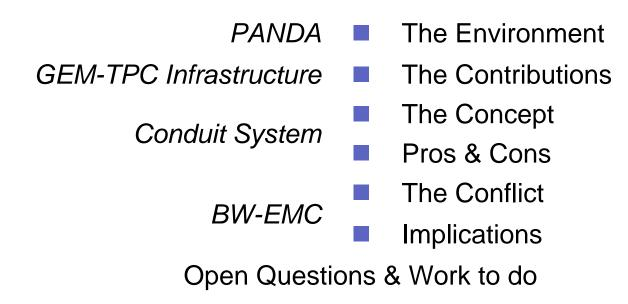
Design studies on the PANDA GEM-TPC

(Cabling infrastructure – Routing & interfaces)





"Cabling' infrastructure – Routing & interfaces"

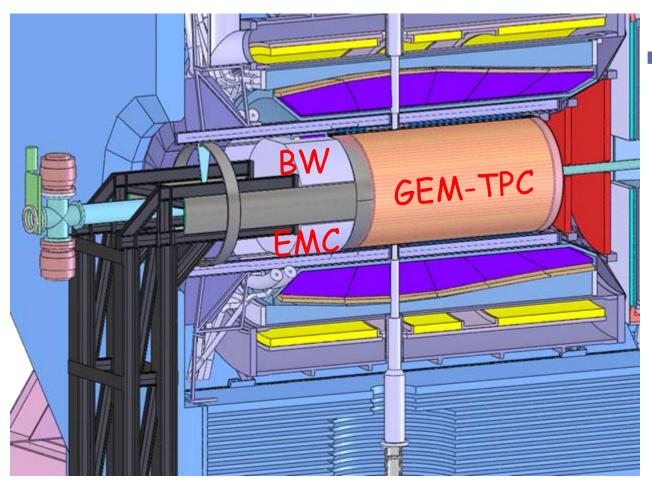




The environment & its challenges

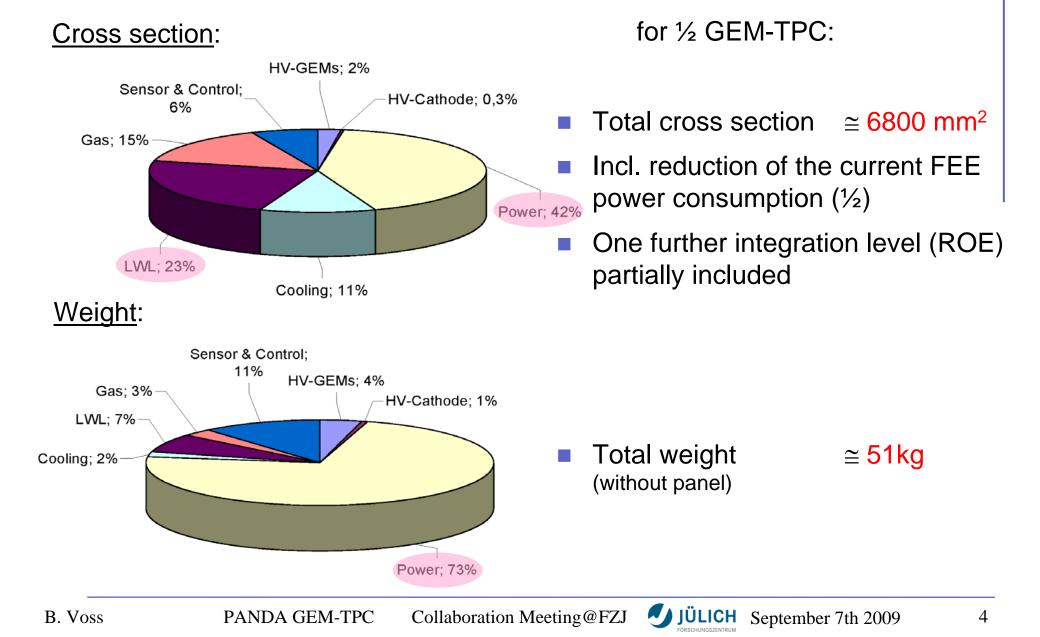


How to connect?

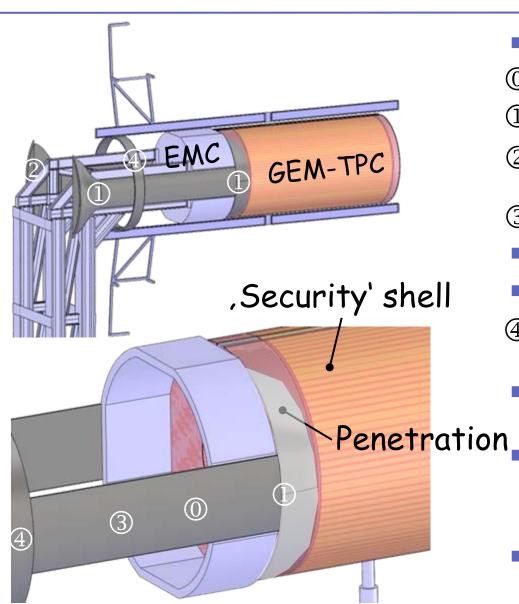


- Very restricted space to reach the GEM-TPC
 - The 'Unknown':
 - Nearby systems detailed design, e.g.:
 - **BW-EMC** Cabling requirements
 - TOF design Length
 - Beam-pipe Support structures
 - Mounting conditions
 - **General PANDA** infrastructure conditions
 - Characteristic of FEE

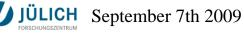
Possible solution: Design the conduit system as integral part of the detector



Contributions **IF IF**

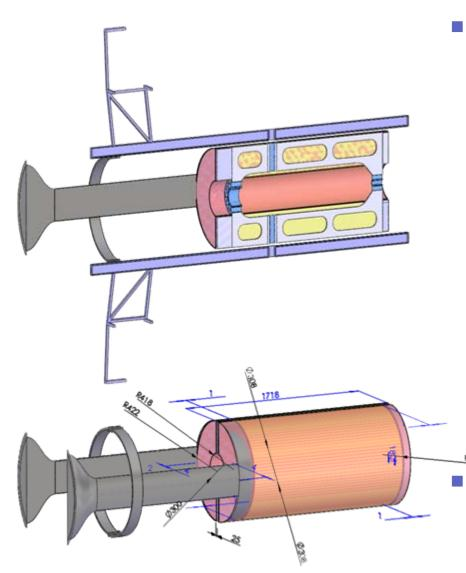


- Use the symmetries
- ① Shape conformal & stiff design
- ① 'Smooth' sections & junctions
- ② Integrally molded patch panels (one per ½-detector, outside magnet)
- ③ Thin-walled cable guide (CRP/GRP)
- Make multiple use of functionalities
- Fully shielded electrical tubing
- ④ Additional support structure interfacing to 'existing' rails
- Preserve possibility of sequential mounting of BW-EMC & GEM-TPC
 - Requires Irregular & non-standard sub-structures, tubes & cabling
- Note the GEM-TPCs 'security' layer and the 'hull' breaches...into TOF space

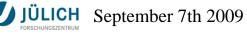


Conduit System for the GEM-TPC

Pros & Cons



- Advantages:
 - Reduced #plugs inside the valuable volume inside the magnet
 - No 'hanging around' cables (high security, reliability)
 - Pre-mountable, minimized cabling effort
 - The ONLY way to nearly stay inside requested volumes
 - Optimized usage of space (min. security rim, fluids in irregular shaped conduits)
 - Optimized weight balance
 - Non-magnetic panel components applicable (,standards' plugs, costs, maintenance)
 - Integral strain relief
 - Integral (mech.) coded fool proofing (high connection security)
- Disadvantages:
 - No easy exchange of faulty connections (if any)
 - Additional costs

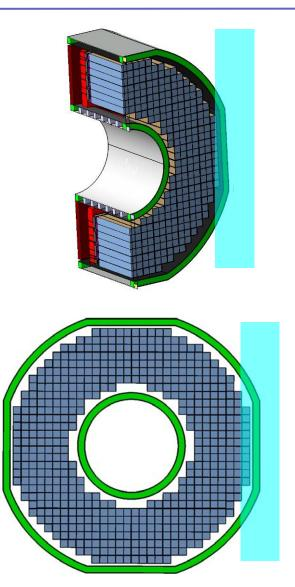


The Conflict Installation space for Cabling... GSI GEM-TPC **BW-EMC** driven by BW-EMC design: required area space **Reserved**: 4600 mm^2 **2500** mm² Available (4mm rim): \rightarrow Not at all sufficient ! 100 % 5905 mm² Cable Cables / Tubes: path + (Sub-)Structures: 6200 mm² -12 % Insulation: 6820 mm² -+ Security (rim): 7000 mm² Safety factor: 4000 mn Cut 2..12% into BW-EMC 'active' cross section

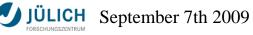


Implications on BW-EMC



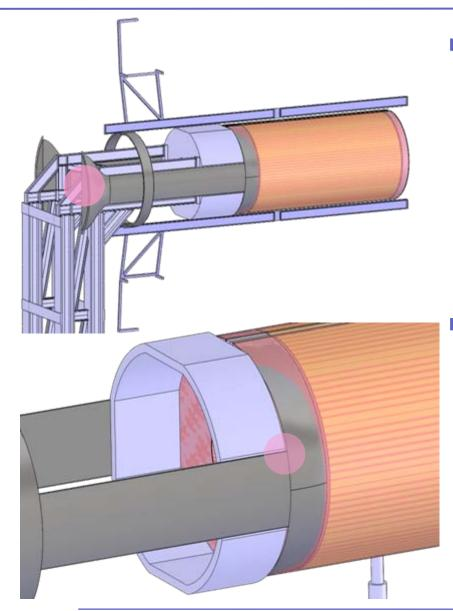


- 'Power' has the dominant requirement
- Assuming:
 - already ½ reduced power consumption requirements
 - New, space-optimization techniques in cabling
- there is NO WAY that the GEM-TPC supplies could fit into the volume offered
- at least a cut of min. 2%, max. 12% into the active BW-EMC area seems necessary
- Physical implications need to be checked



Open Questions and other issues, Work to do...





B. Voss

- Open Questions:
 - Non-magnetic components at the panels required?
 - Costs? (40..50k€ / paired interface, ½ detector)
 - Fixation of panels required?
 (@ BW EMC structure?)
 - Shape-conformation & Stress-free junction (abrupt change esp. nearby BW-EMC front)

We NEED:

- Design of the inner structure / compartments
- FEM-Simulations for the structures
- Design the patch panels & connectors
- Detailed designs of nearby & interfacing structures SOON (BW-EMC, Rail system, TOF, Magnet)
- Work on FEE power requirements



- Should we go this way?
- Is there a chance to increase the space offered?
- What about the additional loads (100 kg) put to the guiding system?



FAIR Facility for Antiproton and Ion Research

GEM-TPC GSI crew members & tasks

Rahul Arora Jörg Hehner Markus Henske Volker Kleipa Jochen Kunkel Christian Schmidt Sandra Schwab Daniel Soyk Ufuk Tuey Bernd Voss Jan Voss Joachim Weinert Testing setup Aging tests Material tests, sensors, infrastructure, purchase Front-End Electronics (XYTER) Mechanics, drawings, simulations, assembly, tooling Front-End Electronics (XYTER) Part production, tooling , FOPI environment Simulations & FOPI Integration General mechanics, drawings ,All & nothing', ideas & concepts, project & logistics General mechanics, material tests Part production, tooling

... other members of the GEM-TPC Collaboration

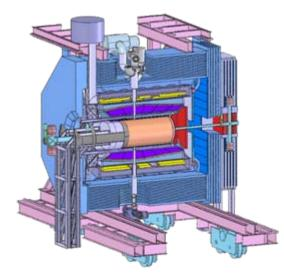


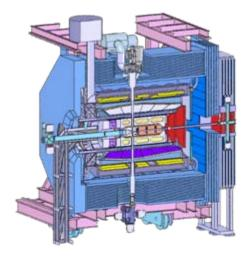


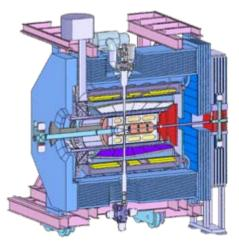
GSİ

Backup slides





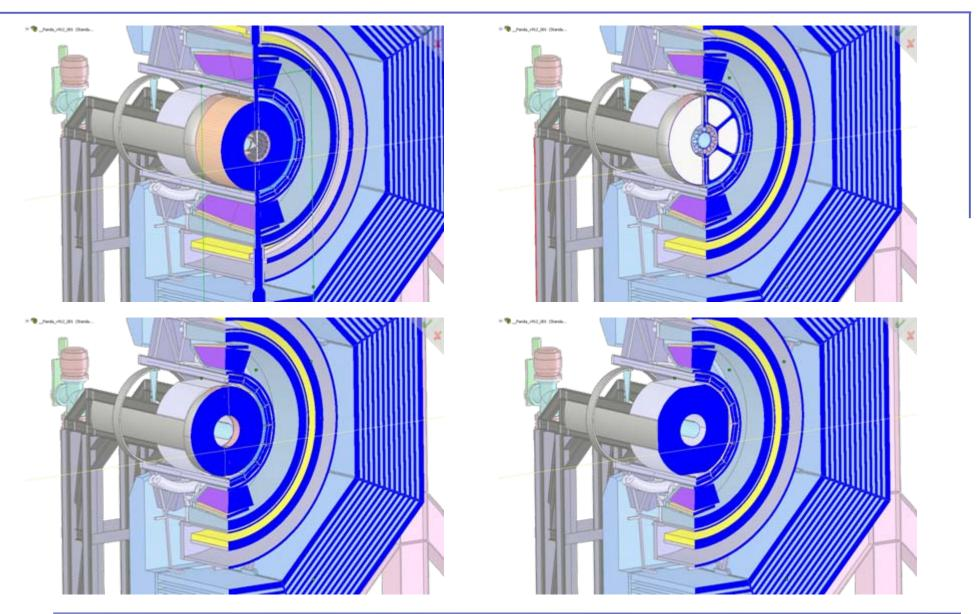


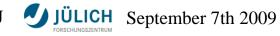




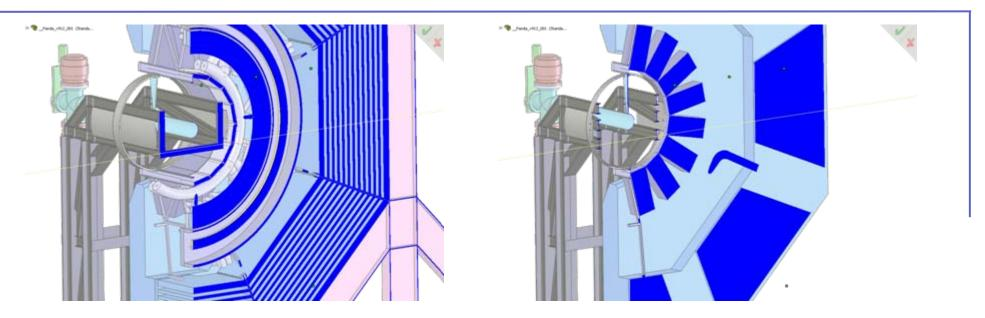
13













15



